Agenda Item 7 - Fiscal Year 2024/2025 Draft Budget May 15, 2024





Contents

- Passenger
 - Revenue
 - Expenditures by Objectives Ridership
 - Expenditures by Objectives Pathway
 - Expenditures by Objectives Extensions
 - Capital and State of Good Repair
 - Fund Balance and Reserves
- Freight
 - Revenues
 - Expenditures
 - Fund Balance and Reserves

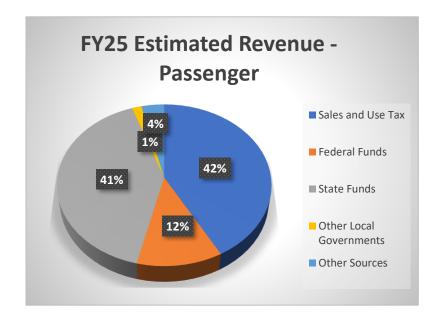


Passenger – Revenues



Estimated Revenues

\Box			
		١,	FY25 Budget
2	Revenues	Η.	, LD Duuget
-	SMART S&U Tax		
4	Measure Q	s	50,426,000
-	Federal Funds	Ť	
6	5307 - Urbanized Area Formula Funds (Preventative Maintenance)	s	3,770,292
-	5337 - Federal State of Good Repair Funds	s	6,350,000
-	Discretionary Earmark	\$	1,800,000
_	FRA - Consolidated Rail Infrastructure and Safety Improvements (CRISI)	s	1,499,298
_	FRA Suicide Prevention Grant	s	15,943
-	Quick Strike (CMAQ) McInnis to Smith Ranch Rd)	s	789,308
-	State Funds	Ť	703,300
-	AHSC - Roseland Village (Round5)	\$	2,263,161
-	AHSC - Kashia Tribe (Round 7)	\$	750,000
-	AHSC-Petaluma (Danco)	s	2,549,485
-	ATP - SoCo Pathway - CTC/Caltrans/MTC	S	8,104,983
_	Caltrans Sustainability Communities Competative Planning Grant	S	390,000
_	Clean California Transit Grant	\$	881,316
	LCTOP - Low Carbon Transit Operating	\$	
_		S	566,356 789,308
-	LPP - Local Partnership Program	5	
-	ITIP - Windsor Systems SCC - Windsor	5	3,230,381
		_	13,341,386
-	SRA-State Rail Assistance	\$	3,700,000
-	STA-State Transit Assistance (Population)	\$	1,162,223
_	STA - State Transit Assistance (Revenue)	\$	2,451,807
_	STA - SGR (State of Good Repair)	\$	340,634
-	State Funds - Shuttle Service	\$	500,000
_	TIRCP - Petaluma North and McDowell Crossing	\$	6,774,657
_	TIRCP - Windsor to Healdsburg	\$	1,450,000
-	Regional Funds		
-	Measure M - SCTA	\$	<u> </u>
-	Other Governments	\$	613,987
-	Regional Measure 3 (RM3)	\$	1,276,000
-	Other Sources		
-	Advertising	\$	132,100
_	Charges for Services	\$	109,564
-	Fare Revenues	\$	2,215,290
_	Interest Earning	\$	1,500,000
39	Misc.	\$	54,257
40	Parking	\$	11,400
41	Rent - Real Estate	\$	479,636
42	Shuttle Revenues	\$	1,200
43	Total Revenues	\$	120,289,972

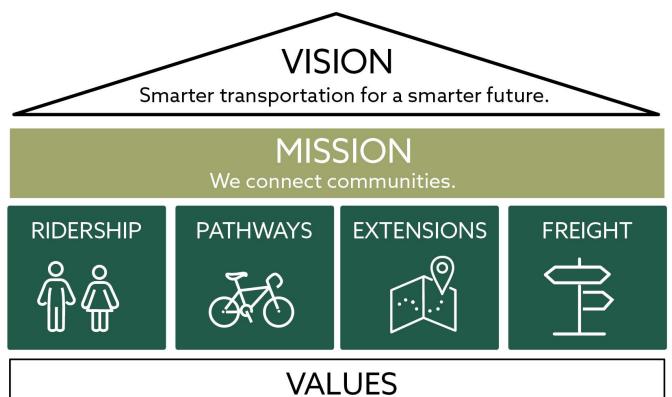




Passenger – Expenditures



Proposed Expenditures by Objective





Safety · Integrity · Stewardship · Continuous Improvement



Ridership – Strategies & Expenditures

- Finish construction and open Petaluma North Station
- Complete Windsor Extension and open Windsor Station
- Implement two additional round trips
- Continue Youth and Seniors Ride Free Program
- Public Information Sign Design and Implementation
- Additional shuttle service location(s)
- Work with Transit Providers to improve Bus/Ferry Connections
- Undertake Quality of Life Study
- Continuation of Enhanced Marketing Plan
- Continue monitoring the system/ridership and adjusting where necessary
- Ridership Estimate: 904,200 (nearly 10% increase from FY24)

Ridership		FY25
First/ Last Mile Connections - Microtransit at		
Airport Station, Implement other location(s)	\$	1,000,000
Continue Enhanced Marketing Plan	\$	200,000
Quality of Life & Economic Impact Assessment	\$	390,000
Public Information Display Signs at Platforms	\$	550,000
Website Redesign	\$	500,000
Automated Station Announcements	\$	34,000
Planning	\$	50,000
Direct Operations	\$	20,514,343
- Additional Weekday Service		
- Additional Event Service Based on Demand		
- Additional Operations Cost to extend to Wind	dsor	
Administration	\$	18,498,968
Operations	\$	11,244,231
Total	\$	52,981,541



Pathway – Strategies & Expenditures

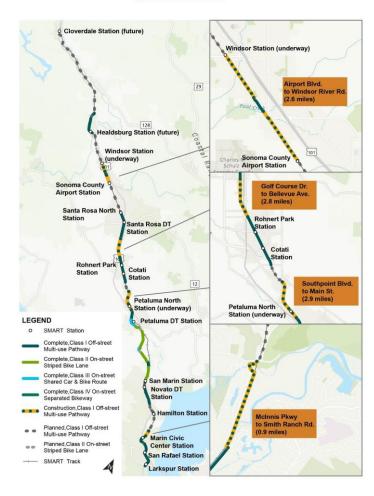
- Construct funded segments of the Pathway
 - Santa Rosa to Windsor Pathway (part of Windsor Extension)
 - Segments 2 and 3 of the Sonoma County Pathway (part of Petaluma North Project)
 - Complete McInnis to Smith Ranch Road
- Seek out grant funding to construct further segments of Pathway
 - Hanna Ranch Rd to Vintage Way
 - Guerneville Rd to Airport Blvd
- Complete design and permitting of Pathways
- Implement wayfinding program

Pathways	FY25				
Construct Funded Segments of the Pathway					
- McInnis to Smith Ranch Pathway	\$	1,620,233			
- Sonoma County Pathways	\$	17,556,937			
- Joe Rodota to Third Street	\$	465,986			
- Hanna Ranch to Vintage Way Pathway	\$	200,000			
- Guerneville Road to Airport Blvd. Pathway	\$	200,000			
Design and Permit Pathways					
- Marin- Sonoma Pathways	\$	1,304,423			
- Marin Pathways	\$	4,038,421			
- Puerto Suello to San Pedro Road	\$	708,227			
Wayfinding Program	\$	731,316			
Pathway Specific Maintenance	\$	145,700			
Administration	\$	1,744,220			
Operations	\$	1,252,579			
Total Pathways	\$	29,968,042			



Pathways – Segments under Construction

SMART PATHWAY MAP





Pathways - Expenditures

- Complete design and permitting of pathway segments
 - Marin-Sonoma Pathways \$1,304,423 (6.2 miles)
 - Main Street to East Railroad Avenue (1.48 miles)
 - Joe Rodota Trail 3rd Street (0.06 miles)
 - Santa Rosa Downtown Station to 6th Street (0.04 miles)
 - Guerneville Road to West Steele Lane (0.32 miles)
 - West Steele Lane to San Miguel Boulevard (1.2 miles)
 - San Miguel Boulevard to Airport Boulevard (3.1 miles)
 - Marin Pathways \$4,038,421 (5.95 miles)
 - Smith Ranch Road to Main Gate Road/ Novato Hamilton Station (2.65 miles)
 - State Access Road to Bay Trail (1.4 miles)
 - Hanna Ranch Road to South Side of Novato Creek (1.26 miles)
 - Grant Avenue to Olive Avenue (0.26 miles)
 - Olive Avenue to Rush Creek Place (MP 27.85 to 28.5 0.38 miles)
 - Puerto Suello to San Pedro Road \$708,277



Extensions – Strategies and Expenditures

- Open Petaluma North Station
- Complete Windsor Extension and open Windsor Station
- North Extension to Cloverdale
 - Design and Build Portions that are Funded
 - Extension to Healdsburg Partially Funded Design and Partial Construction
- Continue effort to get Extensions into Plan Bay Area
- East/ West Rail
 - Continue participation in Highway 37 corridor activities
 - Work with partners to incorporate rail into the project
 - Complete Caltrans rail service plan analysis
 - Partner with Caltrans and FRA Corridor ID Program through SMART East-West project development and subsequent phases

Extensions	FY25
Santa Rosa to Windsor	\$ 23,715,963
Windsor Pedestrian Undercrossing	\$ 1,776,000
Windsor to Healdsburg	\$ 3,250,000
Petaluma North Station	\$ 7,549,424
McDowell Crossing	\$ 1,664,485
Total	\$ 37,955,872



Petaluma North Project Funding Plan

Petaluma In-fill Station, SoCo Pathways, North McDowell Project					
Petaluma North Station	FY24	FY25	FY26		Total
City of Petaluma	\$ 2,000,000	\$ -	\$ -		
Measure M - Sonoma County	\$ 816,647	\$ -	\$ -		
TIRCP - Petaluma North Funding	\$ 2,746,530	\$ 6,774,657	\$ -		
AHSC - Danco	\$ -	\$ 895,000	\$ -		
AHSC - Danco Solar	\$ -	\$ -	\$ 1,300,000		
Totals	\$ 5,563,177	\$ 7,669,657	\$ 1,300,000		
Project Total				\$1	4,532,834
Sonoma County Pathway	FY24	FY25	FY26		Total
ATP - SoCo Pathway - CTC/Caltrans/MTC	\$ 2,651,942	\$ 8,104,983	\$ -		
Measure Q	\$ 605,936	\$ 9,451,954	\$ -		
Totals	\$ 3,257,878	\$ 17,556,937	\$ -		
Project Total				\$ 2	0,814,815
McDowell Crossing	FY24	FY25	FY26		Total
TIRCP - McDowell Crossing	\$ 578,816	\$ -	\$ -		
Measure Q	\$ 936,459	\$ 9,999	\$ -		
AHSC - Danco	\$ 645,515	\$ 1,654,485	\$ -		
Totals	\$ 2,160,790	\$ 1,664,484	\$ -		
Project Total				\$	3,825,274
McDowell Paving	FY24	FY25	FY26		Total
City of Petaluma	\$ 886,712	\$ -	\$ -		
Project Total				\$	886,712



Windsor Extension Funding Plan

Santa Rosa to Windsor				
Civil Work	FY24	FY25	FY26	Total
SCCP - Windsor	\$ 16,658,614	\$ 13,341,386		
AHSC - Windsor (Kashia Tribe/ Windsor/ Burbank Housing)	\$ 750,000	\$ 750,000		
AHSC - Windsor (City of Santa Rosa/ Mid-Pen)	\$ 2,038,161	\$ 2,038,161		
Measure Q	\$ -	\$ 625,829	\$ 120,000	
Total	\$ 19,446,775	\$ 16,755,376	\$ 120,000	
Project Total				\$ 36,322,151
Systems Work				
State ITIP - Windsor Systems Work	\$ 6,769,619	\$ 3,230,381	\$ -	
FRA - CRISI Santa Rosa to Windsor (Most billed out prior)	\$ 250,000	\$ 1,499,298	\$ -	
Measure Q	\$ -	\$ 1,335,074	\$ -	
Total	\$ 7,019,619	\$ 6,064,753	\$ -	
Project Total				\$ 13,084,372
Ped Grade Separation				
SCTA RM3 - Ped Grade Separation	\$ 1,524,000	\$ 1,276,000	\$ -	
City of Windsor - Ped Grade Separation	\$ 1,000,000	\$ 500,000	\$ -	
Total	\$ 2,524,000	\$ 1,776,000	\$ -	
Project Total				\$ 4,300,000
Utility Crossings				
Town of Windsor	\$ 307,100	\$ 100,000	\$ -	
Project Total				\$ 407,100



Healdsburg Estimated Extension Funding Plan as of Fiscal Year 2024

Windsor to Healdsburg								
Design and Construction		FY 24		FY 25	FY 26		FY 27	Total
FRA CRISI - Windsor to Healdsburg (Still to be decided by FRA)	\$	-	\$	-	\$14,070,000	\$	14,070,000	
Federal FY 23 Earmark - Windsor to Healdsburg	\$	-	\$	1,800,000	\$ -	\$	-	
State TIRCP - Windsor to Healdsburg	\$	-	\$	1,450,000	\$16,444,000	\$	16,444,000.0	
RM3 - Windsor to Healdsburg	\$	-	\$	-	\$ 8,508,000	\$	31,492,000	
Measure M Sonoma County - Windsor to Healdsburg	\$	-	\$	-	\$ 1,000,000	\$	1,000,000	
Future Grants	\$	-	\$	-	\$ -	\$	54,122,000	
Total	\$	-	\$	3,250,000	\$40,022,000	\$	117,128,000	
Project Total								\$ 160,400,000



Expenditures – Salaries and Benefits

- Compensation Study Implementation
 - Non-represented employees:
 - New, wider salary bands and elimination of salary steps
 - COLA recommendation is 3%
 - Up to 5% total increase (including COLA) for those not at the top of the pay range
 - Represented Employees
 - Consistent with CBAs
- Benefits
 - Overall Increase of 10%
- Salaries and Benefits of current positions \$27,147,608
- New Positions
 - 6 new FTE positions, 2 limited positions, 1 new intern
 - Budget impact \$1,038,000 inclusive of benefits



Capital and State of Good Repair

Department	Project	Total	FY25 Amount
Admin			
Information Systems	Petaluma Voicemail Server	\$	6,000
	6 UPSs in Petaluma	\$	33,000
	Petaluma Print Server	\$	5,000
	Access Control Server	\$	14,000
	PET Internet Routers (Primary & Secondary)	\$	37,000
	PET Firewalls and Switches (Active and Standby)	\$	37,000
	PET Internal Routers (Primary and Secondary)	\$	37,000
	PET CCTV Network PoE Switches (2)	\$	10,000
	PET VPN Concentrator	\$	11,550
	PET Access Control / Security Camera Network Switch	\$	6,000
	Roblar Cisco Switches - C&D, S&U, CCTV POE	\$	15,750
	Roblar Avaya Phone System and switch	\$	10,000
	OMF Server	\$	6,000
	Bridge/Tunnel CCTV Servers and Video Appliance	\$	81,060
	ROC Avaya Phone System and switch	\$	10,500
	ROC VPN Concentrator	\$	11,550
	ROC IPSec Router to Marin County AVL	\$	26,000
	ROC IPSec Router to Sonoma County AVL	\$	26,000
	ROC Fiber Switch CDC to MPOE; CDC to IDF (2 switches)	\$	12,000
	ROC Point-of-Entry Routers (Primary & Secondary)	\$	50,000
	ROC Point-of-Entry Switches (Primary & Secondary)	\$	10,000
	2 Backup Servers - ROC and PET	\$	14,000
	Radio System Upgrade	\$	287,500
	Board Meeting AV Equipment (Cameras, Audio Mixer, Video Board)	\$	15,000
	Automated Station Announcements	\$	34,000
Total		\$	805,910



Capital and State of Good Repair

Department	Total FY25 Amount				
Operations					
Non-Revenue Vehicles	F-350 Hi-Rail	\$ -			
	Ram Truck	\$ -			
	Ram Truck	\$ 50,000			
	F350 Extended Cab XL (Hi-Rail)	\$ -			
	F250 Crew Cab w/ Harbor Body	\$ 75,000			
	F350 Extended Cab XL (Hi-Rail)	\$ 75,000			
	F250 W/ Harbor Body (2 axle)	\$ 75,000			
	F150 Crew Cab XL (2 axle)	\$ 48,000			
	F150 Crew Cab XL	\$ 48,000			
	Used Hyrail boom Truck	\$ 200,000			
Total		\$ 571,000			
Shuttle	Larkspur Train & Ferry Shuttle Electrification Project	\$ 100,000			
Total		\$ 100,000			
Train Control	Dispatch Software	\$ 2,500,000			
Total		\$ 2,500,000			
Track, MOW, & Facilities	Joints (Insulated/ Welded)	\$ 29,700			
	Train Control Systems & Communications	\$ 62,862			
	FY25 Guideway & Trackwork - Mainline (Surfacing)	\$ 345,338			
	Power drop - Fulton	\$ 30,000			
	Fabric Building - Scrubber storage, garage	\$ 30,000			
	Backup generator at Roblar	\$ 50,000			
	Generator Plug Retrofit at all Platforms	\$ 20,489			
Total		\$ 568,389			
Equipment & Machinery	New DMU Cameras	\$ 1,200,000			
Total		1,200,000.00			
Revenue Vehicles (DMUs)	Purchase spare Auxillary Power Supply (Parts)	\$ 250,000			
	Master Control Overhaul	\$ 175,804			
	Shift Cylinders / Valve Blocks (parts)	\$ 70,000			
	FY25 DMU Air Brake Overhaul and Air Supply Unit- Fleet Material Lead Time	\$ 701,414			
	Energy Cushion Device Crash System	\$ 150,000			
	Truck sus. Replacement (Parts)	\$ 150,000			
	Fire Sup. System, PKP	\$ -			
	Engineer Seat Replacement	\$ 50,000			
	Placeholder (LED's) (Parts vs Project)	\$ 200,000			
	Event Recorder Overhaul	\$ 54,000			
Total		\$ 1,801,218.00			



Capital and State of Good Repair

Department	Project	Total FY25 Amount				
Engineering	Hojek	Total 1123 Amount				
Expansion						
Expulsion	Santa Rosa Airport Station to Windsor Station	\$ 23,715,963				
	Windsor Station to Healdsburg Station	\$ 3,250,000				
	Windsor Pedestrian Undercrossing	\$ 1,776,000				
	Petaluma North Station	\$ 7,549,424				
	N. McDowell Boulevard Crossing Reconstruction					
Total						
Miscellaneous						
	Joe Rodota Trail to 3rd St Traffic Signal Design (City of Santa Rosa)	\$ 13,987				
Town of Windsor Utility Crossings (CNPA)		\$ 100,000				
Total		\$ 113,987				
Department	Project	Total FY25 Amount				
Pathways						
	Marin - Sonoma Pathway Design & Permitting	\$ 1,304,423				
	Marin Pathway Design & Permitting	\$ 4,038,421				
	McInnis Pkwy to Smith Ranch Rd NMP Permitting	\$ 41,617				
	McInnis Pkwy to Smith Ranch Rd NMP Construction	\$ 1,578,616				
	Joe Rodota Trail to 3rd St NMP Design and Construction	\$ 465,986				
	Hanna Ranch Rd to Vintage Wy NMP Construction	\$ 200,000				
	Guerneville Rd to Airport Blvd NMP Construction	\$ 200,000				
	SoCo NMP Gap Closure Construction (Segments 2 & 3)	\$ 17,556,937				
	Puerto Suello Tunnel NMP Design	\$ 708,227				
	Pathways - Slurry seal 2 miles	\$ 115,200				
	Pathway Wayfinding - Fabrication & Installation	\$ 731,316				
Total		\$ 26,940,744				
Department	Project	Total FY25 Amount				
Environmental/Mitigation						
	San Rafael Creek Riparian Construction & Monitoring (Larkspur Mitigation)	\$ 31,641				
	Las Gallinas Riparian Enhancement & Monitoring	\$ 19,225				
	Mira Monte Resortation	\$ 9,000				
	Petaluma Riparian Construction & Monitoring (SoCo NMP Seg 1 & 2)	\$ 43,287				
	Crane Creek Riparian Monitoring (SoCo NMP Seg 3 and Guerneville NMP)	\$ 618,798				
	Helen Putnam Riparian Monitoring (McInnis NMP)	\$ 601,398				
	Windsor Riparian Mitigation Monitoring	\$ 15,318				
Total		\$ 1,338,666				



Summary

FY24 Amended					
	Budget FY25		FY25		Difference
\$	50,031,000	\$	50,426,000	\$	395,000
\$	5,749,081	\$	14,224,841	\$	8,475,760
\$	47,746,437	\$	49,245,697	\$	1,499,260
\$	3,021,327	\$	4,503,447	\$	1,482,120
\$	8,221,921	\$	1,889,987	\$	(6,331,934)
\$	114,769,766	\$	120,289,972	\$	5,520,206
	\$ \$ \$ \$ \$ \$ \$ \$ \$ \$ \$	Budget \$ 50,031,000 \$ 5,749,081 \$ 47,746,437 \$ 3,021,327 \$ 8,221,921	Budget \$ 50,031,000 \$ \$ 5,749,081 \$ \$ 47,746,437 \$ \$ 3,021,327 \$	Budget FY25 \$ 50,031,000 \$ 50,426,000 \$ 5,749,081 \$ 14,224,841 \$ 47,746,437 \$ 49,245,697 \$ 3,021,327 \$ 4,503,447 \$ 8,221,921 \$ 1,889,987	Budget FY25 \$ 50,031,000 \$ 50,426,000 \$ \$ 5,749,081 \$ 14,224,841 \$ \$ 47,746,437 \$ 49,245,697 \$ \$ 3,021,327 \$ 4,503,447 \$ \$ 8,221,921 \$ 1,889,987 \$

	ı	Y24 Amended			
Expenditures		Budget		FY25	Difference
Debt Service	\$	16,296,220	\$	16,904,116	\$ 607,896
Salaries & Benefits	\$	27,157,564	\$	28,822,096	\$ 1,664,532
- Redution for Salaries Charged to Projects	\$	(1,130,258)	\$	(1,673,973)	\$ (543,715)
Services & Supplies	\$	20,381,904	\$	19,647,823	\$ (734,081)
Contribution to OPEB/CaIPERS Liability Fund	\$	500,000	\$	1,000,000	\$ 500,000
Vehicle/Equipment Capital Reserve	\$	1,000,000	\$	2,000,000	\$ 1,000,000
Operating Reserve	\$	1,278,617	\$	450,346	\$ (828,271)
Projects					\$ -
Information Systems	\$	501,422	\$	805,910	\$ 304,488
Planning	\$	1,068,684	\$	999,000	\$ (69,684)
Environmental Mitigation	\$	263,398	\$	1,338,666	\$ 1,075,268
Train Control	\$	-	\$	2,500,000	\$ 2,500,000
Equipment	\$	69,500	\$	1,200,000	\$ 1,130,500
Non-Revenue Vehicles	\$	1,037,906	\$	571,000	\$ (466,906)
Shuttle	\$	-	\$	100,000	\$ 100,000
Maintenance of Way, Track, Facilities	\$	291,333	\$	568,389	\$ 277,056
Vehicle Maintenance (DMUs)	\$	2,037,000	\$	1,801,218	\$ (235,782)
Pathways	\$	16,375,801	\$	26,940,744	\$ 10,564,943
Extensions	\$	37,095,913	\$	38,555,872	\$ 1,459,959
Miscellaneous	\$	-	\$	113,987	\$ 113,987
Total	\$	124,225,004	\$	142,645,194	\$ 18,420,190



Passenger – Fund Balance and Reserves



Reserves and Fund Balance

- Pension and OPEB Liability Reserve
 - FY 2024 Year End \$4,574,676
 - + \$1,000,000 = FY 2025 Year End \$5,574,676
- Vehicles and Equipment Reserve
 - FY 2024 Year End \$10,625,000
 - +\$2,000,000 = FY 2025 Year End \$12,625,000
- Corridor Completion
 - FY 2024 Year End \$7,000,000
 - FY 2025 Year End \$7,000,000



Reserves and Fund Balance

- Operating Reserve
 - FY 2024 Year End \$11,278,617
 - +\$450,000 = FY 2025 Year End \$11,728,617
- Fund Balance
 - Estimated FY 2024 Year End \$81,342,877
 - \$20,465,302 = FY 2025 Estimated Year End -\$60,494,300

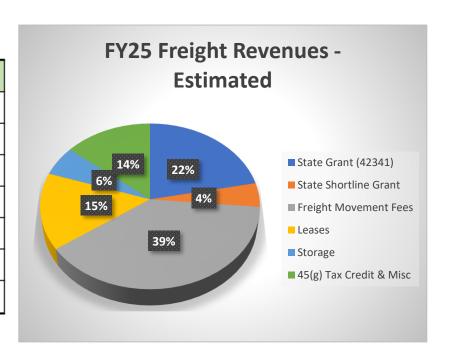


Freight - Revenues



Revenues

Revenue Source	FY25 Estimated		
State Grant (42341)	\$	393,549	
State Shortline Grant	\$	83,960	
Freight Movement Fees	\$	700,000	
Leases	\$	270,000	
Storage	\$	104,800	
45(g) Tax Credit & Misc	\$	253,000	
Total	\$	1,805,309	





Freight – Expenditures



Strategies and Expenditures

- Increase annual revenue
- Secure funding for capital/SGR improvement (\$10 million)
- Market freight and storage opportunities at SMART
- Leverage storage track at Schellville and Burdell
- Promote transload opportunities at Victory Station (Schellville)
- Acquire new business
- Examine freight tariffs and consider increasing fees
- Manage maintenance requirements
 - Bridges, tracks, crossings, equipment, etc.

Freight	FY25	
Operations	\$	767,290
Captial	\$	167,920
Salary and Benefits	\$	870,099
Total Freight	\$	1,805,309



Reserves and Fund Balance

- Operating Reserve none
- Fund Balance
 - Estimated FY 2024 Year End \$393,549
 - - \$393,549 = FY 2025 Estimated Year End \$0



Next Steps



Next Steps

- Draft Budget Published for Public Review
 - May 10th
- COC meeting
 - May 22nd
- Public Comments Due
 - May 31st
- Incorporate comments if appropriate
- Final Budget for BoD Approval June 18th



