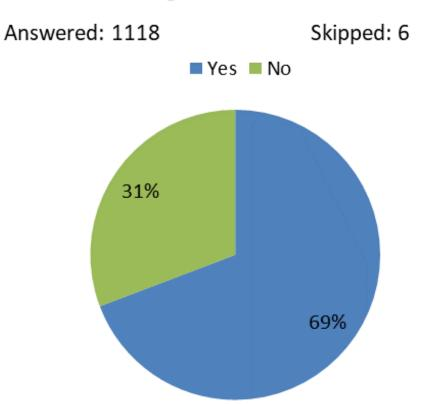


SMART Schedule Improvement Survey Distribution

- SMART conducted this survey in May to assess new travel patterns as COVID-19 restrictions ease in the North Bay. The information collected was used to understand how we could adjust our service and schedule to meet the needs of the community.
- The survey was open from May 10, 2021 through May 16, 2021 and received 1,124 responses.

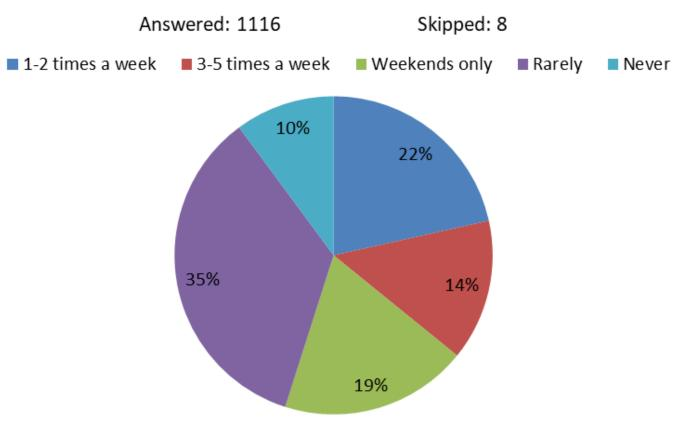


Before the pandemic, did you ride SMART?





As shelter in place orders ease, how often will you ride SMART?

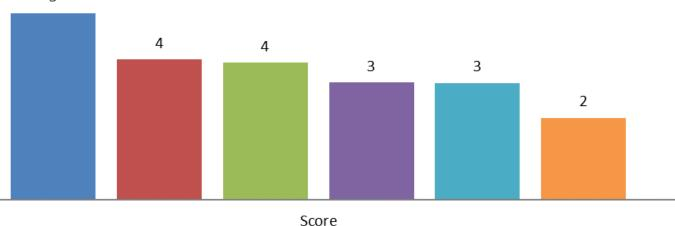




What are the most important factors in your decision to ride SMART? Please rank your answers in order of most important to least important.

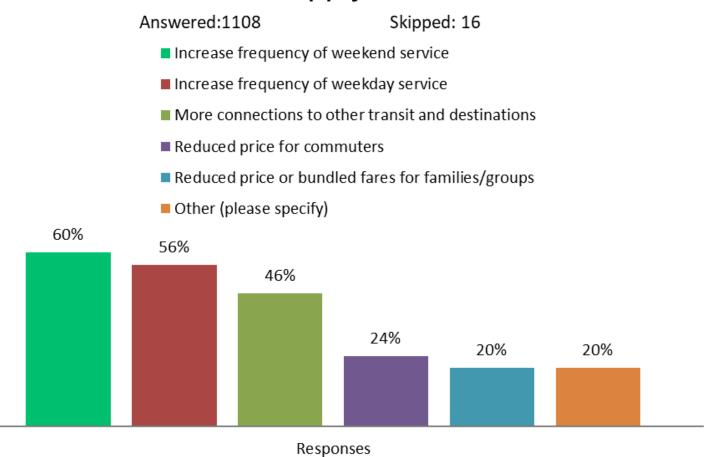
Answered: 1099 Skipped: 25

- Train schedule
- Connections to other transit, such as the Larkspur Ferry
- Price
- Connections from SMART stations to major destinations, like education centers and retail hubs
- COVID-19 safety measures
- Returning to work in person





Which of these options would increase your likelihood of riding the train? Choose all that apply.

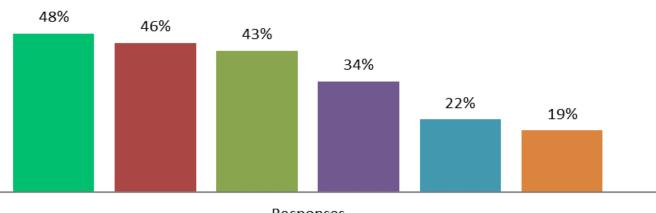




SMART is considering increasing the number of trains that run each weekday. When would additional train runs best serve your travel needs? Choose all that apply.

Answered: 896 Skipped: 228

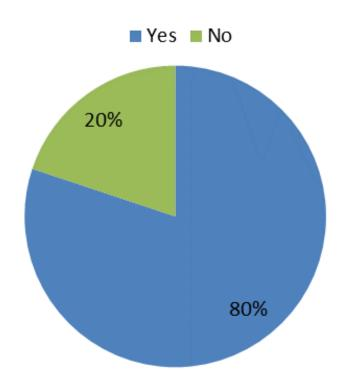
- Increase southbound trains during the morning commute.
- Increase northbound trains during the evening commute.
- Increase trains during the mid-afternoon.
- Increase northbound trains in the late evening.
- Increase southbound trains during the evening commute.
- Increase northbound trains during the morning commute.





Will you ride the SMART train on the weekends?

Answered: 1111 Skipped: 13

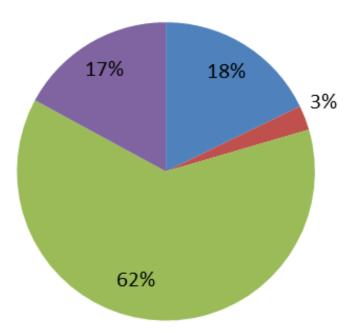




Which weekend day are you more likely to ride SMART?

Answered: 1089 Skipped:35

■ Saturday ■ Sunday ■ I am equally likely to ride on Saturday and Sunday ■ I don't know







www.SonomaMarinTrain.org











Customer Service:

